

The Efficiency Improvement Networks in Norway

Pernille Nesje Project Manager, KS





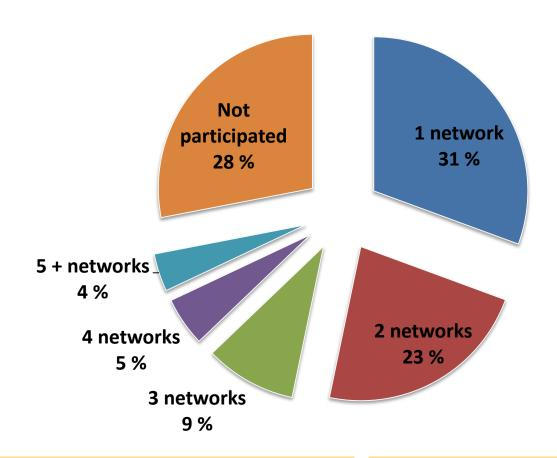


Networking

- KS has since 2002 offered participation i Efficiency Improvement Networks to all local authorities in Norway
- Since then, more than 350 of the municipalities have participated in networks.
- 201 municipalities joined networks in 2011, 36 of these in more than one network.



...of all municipalities 2009-2013



As of 1.1.2013 120 Municipalities have <u>not</u> participated **428 municipalities in Norway**



The services KS focuses on

- School /After school care
- Kindergarten
- Child welfare
- Health; disabled, elderly, children, mental health
- Social services





OVERALL AIMS - KS Efficiency Networks

- Better insight in own services
- ❖ Better basis for aims, management, leadership and decisions
- Increased user-focus and user-participation
- Strengthened basis for political prioritisation and local aims



Efficiency Networks Help Improve Municipal Services Through...

.... increased insight into the relationship between resource use, results and quality

.... increased insight in own quality development work

.... creating basis for knowledge-based decision-making

How do we do this?





Learn from each other

– Be better, together!

 Experience-sharing at gatherings and work in own municipality between meetings

Lay the basis for continual and systematic development work

...this is done through «Benchlearning».



"Benchlearning" as method and manner of working

Balanced Management – focus on more than one issue at a time

The users;

Are they satisfied with the services



Economy; Do we have an efficient way of capitalizing our recources

Internal processes and routines;

Do we perform our services rationally and efficient?

The employees;

Are they satisfied with their work situation?

Learning and renewability

Do we develop to meet new needs and knowledge?



Benchlearning Continued..



- Compare effectiveness and quality with others
- Mutual exchange of experience and learning focus on improvements
 - High scoring municipalities; what are they doing?
 - Identify best practice
- Set targets on services
- Evaluate and improve compare between and within local authorities over time – continuous improvements



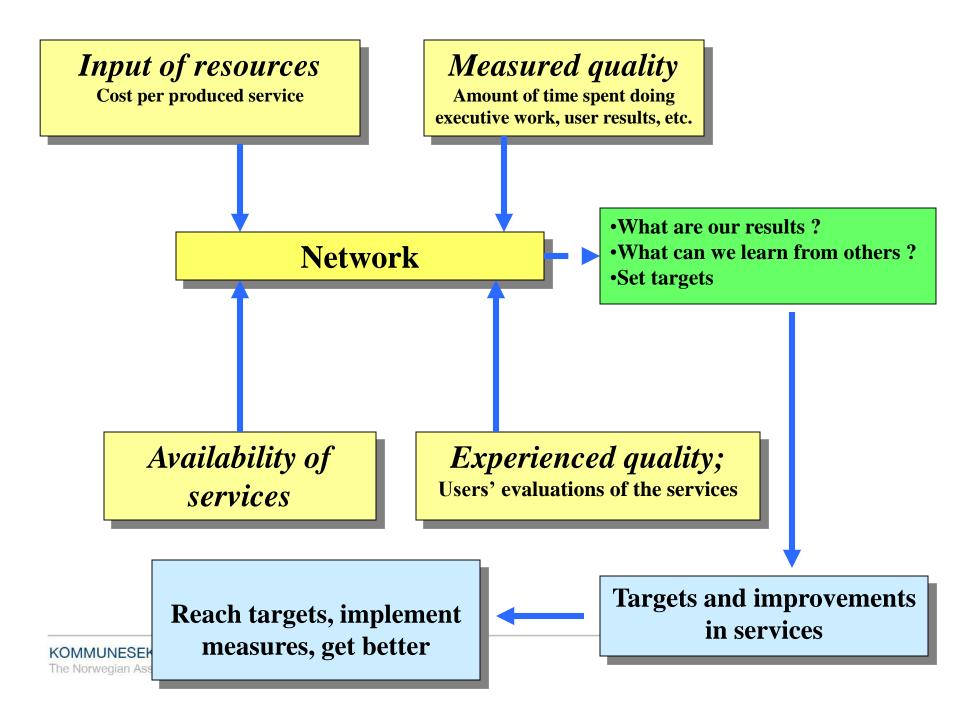
"The Recipe"

How we work



- Presentation of comparative information
- Dialogue between participants
 - Evaluate and analyse the information
 - Reflection and comments
 - Identify good practice
- Each local authority concludes
 - Weaknesses and strengths
 - What do we need to change
 - What do we do when we get home?
- KS role is to facilitate the process and keep up the motivation

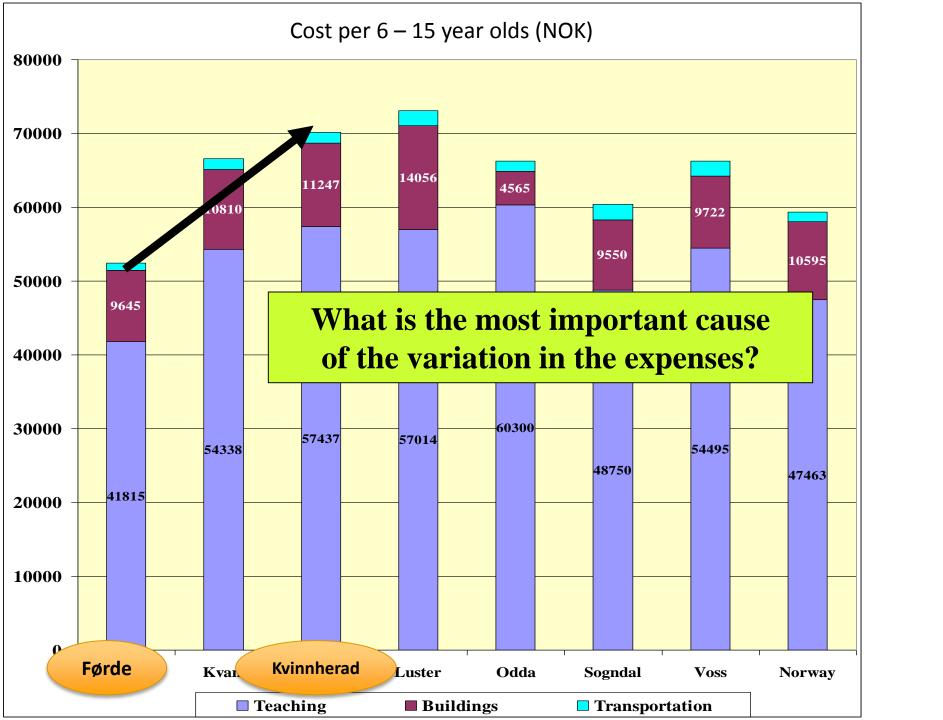


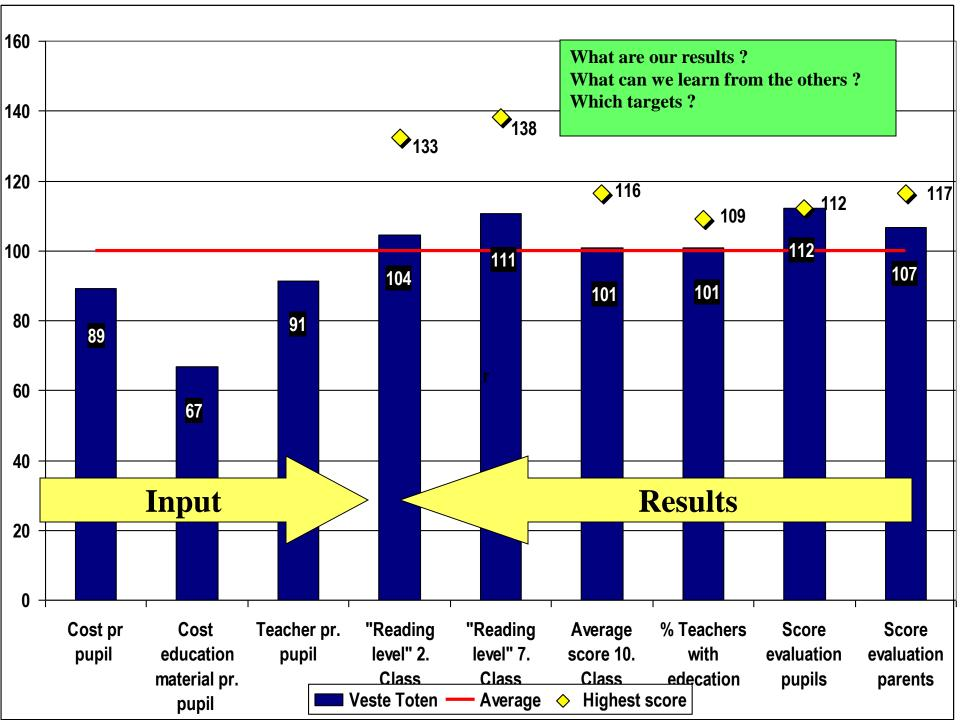




Data from different sources and systems

- Key figures from account and services/public statistics
 - costs and availability / coverage
- Data from the municipalities 5-10 per service
 - Measured quality
- Surveys, 20-25 questions per services
 - Experienced quality





Analysis of a service – Improvement Plans

• The analysis of a service, is a systematic and balanced assessment and interpretation of the service

 The analysis' objective is to obtain an overview and knowledge of the service' strengths, weaknesses and opportunities

 The analysis also contains an assessment and choices of improvements possibilities





The Efficient Improvement Networks is a learning arena

The municipalities get:

- Better insight in their own services, and the connection between resources spend and the quality of the service
- A better management tool
- Better basis for decision making for local politicians
- Better basis for setting targets
- Increased user focus, dialogue and empowerment of users
- Possibility to compare with other municipalities, and over time
- ...and KS gains documentation and good examples



Questions?



KOMMUNESEKTORENS ORGANISASJON

The Norwegian Association of Local and Regional Authorities